School Overview



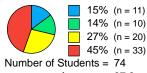
Acadience Math

Beginning of Year

Middle of Year

End of Year

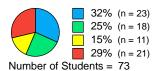
Math Composite Score



Average = 37.8 Standard Deviation = 19.5 Score Range = 4 to 119


22% (n = 16) 14% (n = 10) 21% (n = 15) 43% (n = 31) Number of Students = 72

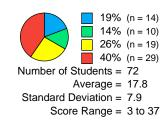
Average = 67.8 Standard Deviation = 35.8 Score Range = 8 to 153

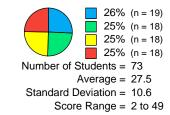


Average = 103.6 Standard Deviation = 42.1 Score Range = 11 to 196


Computation

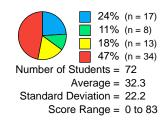







Concepts and Applications







Status	Score Level
	Above Benchmark
	At Benchmark
	Below Benchmark
	Below Benchmark Well Below Benchmark
	•

Likely Need For Support
Likely to Need Core Support
Likely to Need Strategic Support
Likely to Need Intensive Support